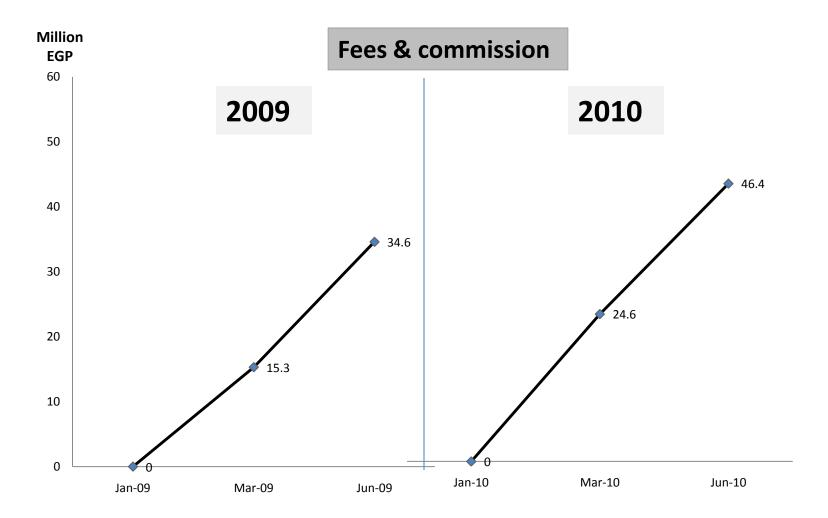
Net Fees & commission Income reached 46.4 Million EGP

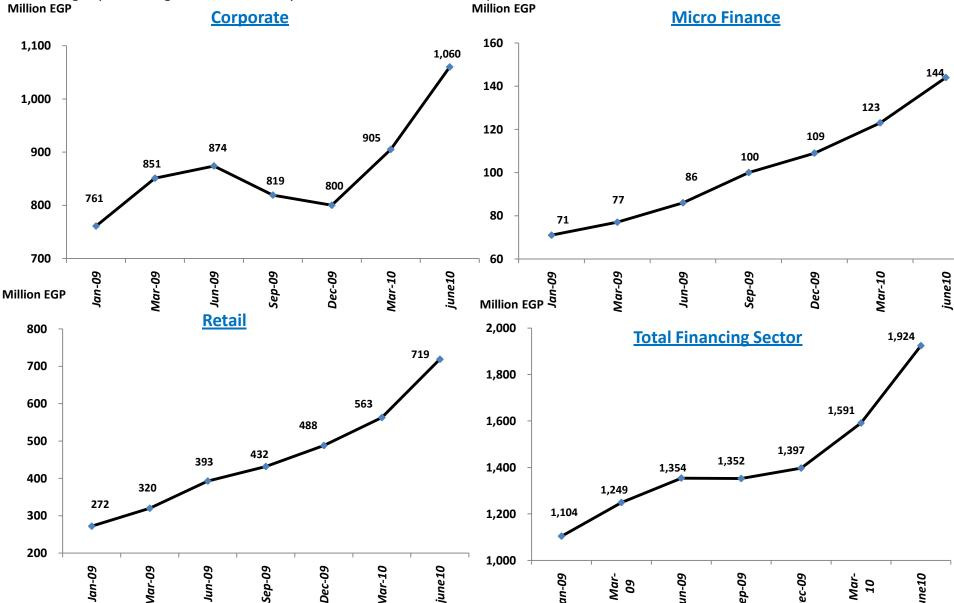
Net Fees & commission Income have reached 46.4 Million EGP by the end of Q2 of 2010 with a Growth Rate of 34 % compared with Q2 of 2009



Financing sectors

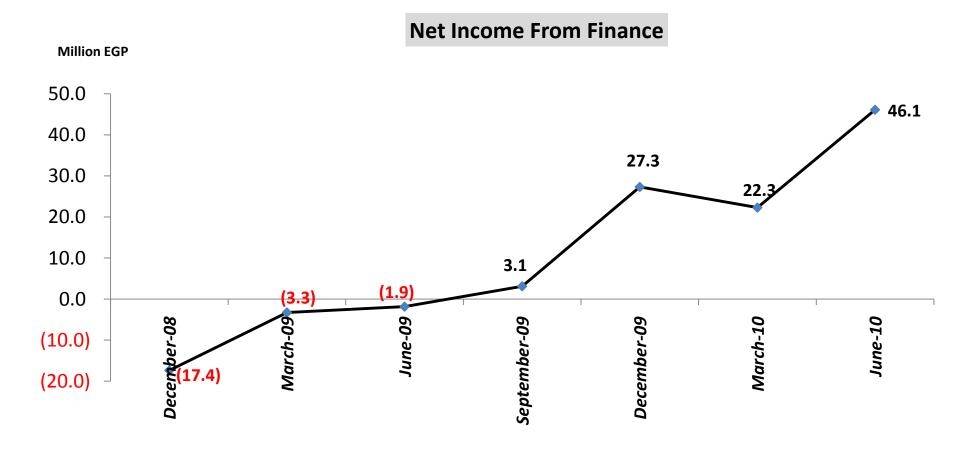
The Net Financing portfolio Reached EGP 1,924 Million by the end of Q2 of 2010 with an increase of EGP 820 Million compared to the end of 2009 at a growth rate of 74%.

This resulted from the corporate Sector's portfolio growth of 39%, the Micro finance sector's growth of 103% and the retail Banking 's portfolio growth of 165% by the end of Q2of 2010 compared with to the end of 2009.



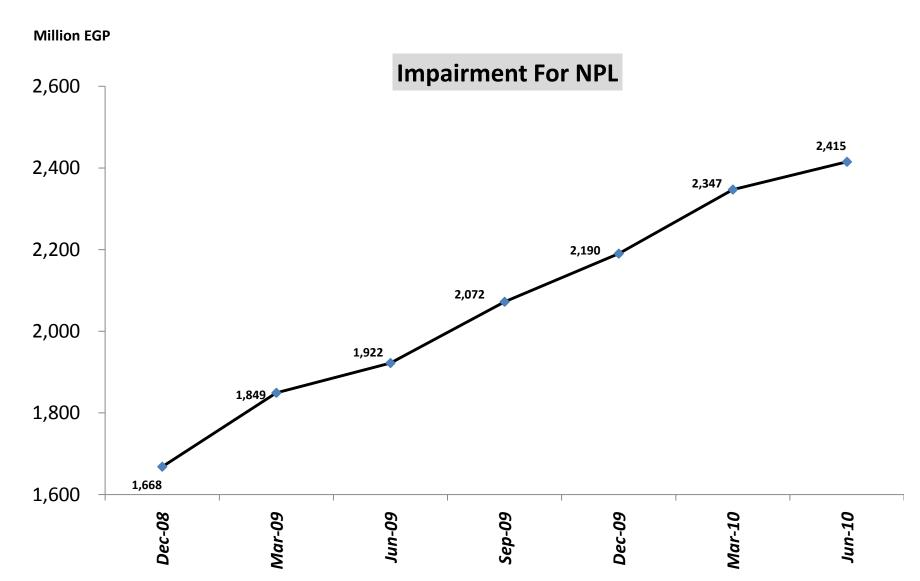
Net Income from Finance reached 46,1 Million EGP

Net Income from Finance have reached 46.1 Million EGP by the end of Q2 2010, as the Net Income Form Finance Q2 was Negative amount by EGP 1.9 Million by the end of Q2 2009 and also was negative amount by EGP .17.4 Million by the end of 2008.



Impairment For Non Performing Loans

the Impairment for Non Performing loans reached 2,415 Million EGP at the end of Q2 of 2010 by an increase of 747 Million EGP at a growth rate of 45% compared to the end of 2008.



Non Performing Loans

the Non Performing loans reached 1,861 Million EGP at the end of Q2 of 2010 at a decline rate of 33% compared to the end of 2008

